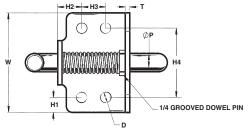
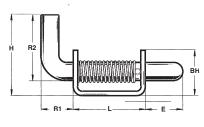
## Heavy Duty Spring Latch **Series 788**



The 788 Series Spring Latch is the strongest, most rugged latch in Paneloc's product line, with a 3/4" diameter pin, easy-to-grip handle and closed knuckle for added durability and strength.

The body includes four mounting holes for secure installation. This part is ideally suited for heavy-duty use on trucks, railcars, and trailer bodies.



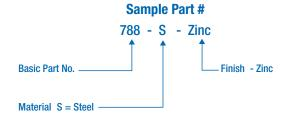


PIN			BODY				
	P	Pin Diameter	.750	L	Length	3.00	
*	E	Extension	1.562	W	Width	4.125	
	R1	Handle Extension	1.312	T	Material Thickness	.187	
	R2	Handle Extension	2.750	Н	Height	3.375	
				ВН	Body Height	1.875	
				H1	Hole Location	.621	
				H2	Hole Location	1.00	
				Н3	Hole Location	1.00	
				Н4	Hole Location	2.875	
				D	Hole Diameter	.437	
MATERIAL							
	Designation			S = S	S = Steel		
EIN	поп						

## **FINISH**

Available in plain steel, or with zinc plating.

## ORDERING INFORMATION



\*Designates dimensions that can be altered to meet your specifications.

Special forms, hole locations and sizes or welding projections are available to your specifications.

