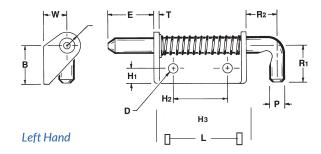
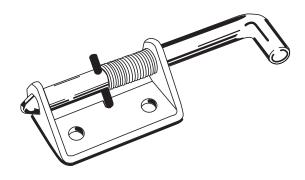


# Heavy Duty Spring Latch **Series 719**



Also available with hold back feature.



Paneloc heavy-duty spring latches are available in 3/8" and 1/2" pin diameters. These large, rugged latches are available in steel or stainless steel and have a closed knuckle for added durability and strength.

## PIN (01)

	Р	Pin Diameter	.375
*	Ε	Extension	1.250
	R1	Handle Extension	1.187
	R2	Handle Extension	.687

## **BODY (02)**

	L	Length	2.000
	W	Width	.656
	В	Height	1.12
	T	Thickness	.12
	H1	Hole Location	.375
	H2	Hole Location	.437
	НЗ	Hole Location	1.125
*	D	Hole Diameter	.265

### **MATERIAL**

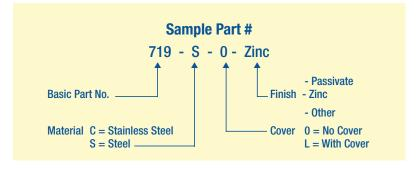
<b>Designation C</b> = Stainless	R = Right Hand
<b>S</b> = Steel	L = Left Hand
	<b>U</b> = Unassembled

MODEL

## **FINISH**

Most commercial finishes are available, including zinc and cadmium on steel, passivate and electropolishing on stainless steel.

#### ORDERING INFORMATION



Special forms, offsets, hole sizes or welding projections are available to your specifications.

\*Designated dimensions can be altered to meet your specifications.

